

University of Nebraska at Omaha DigitalCommons@UNO

Surveys and Assessment

NSSE

2022

NSSE 2022 Snapshot

National Survey of Student Engagement

Follow this and additional works at: https://digitalcommons.unomaha.edu/oiensse



NSSE national survey of student engagement

NSSE 2022 Snapshot

University of Nebraska at Omaha

A Summary of Student Engagement Results

Student engagement represents two critical features of collegiate quality. The first is the amount of time and effort students put into their studies and other educationally purposeful activities. The second is how institutional resources, courses, and other learning opportunities facilitate student participation in activities that matter to student learning. NSSE surveys undergraduate students in their first and final years to assess their levels of engagement and related information about their experience at your institution.

Comparison Group

The comparison group featured in this report is

сими

See your *Selected Comparison Groups* report for details.

This *Snapshot* is a concise collection of key findings from your institution's NSSE 2022 administration. We hope this information stimulates discussions about the undergraduate experience. Additional details about these and other results appear in the reports referenced throughout.

Engagement Indicators Sets of items are grouped into ten			Your students compared with CUMU	
Engagement Indicators, organized	Theme	Engagement Indicator	First-year	Senior
under four broad themes. At right are summary results for your	Academic Challenge	Higher-Order Learning		
institution. For details, see your <i>Engagement Indicators</i> report.		Reflective & Integrative Learning	Δ	Δ
		Learning Strategies		
Key:		Quantitative Reasoning		Δ
Your students' average was significantly ▲ higher (p < .05) with an effect size at least .3 in magnitude.	Learning with Peers	Collaborative Learning	Δ	∇
Your students' average was significantly \bigwedge higher ($p < .05$) with an effect size less than .3 in magnitude.		Discussions with Diverse Others	Δ	
No significant difference.	Experiences with Faculty	Student-Faculty Interaction	Δ	Δ
Your students' average was significantly ∇ lower ($p < .05$) with an effect size less than .3 in magnitude.		Effective Teaching Practices	Δ	Δ
Your students' average was significantly lower ($p < .05$) with an effect size at least .3 in magnitude.	Campus Environment	Quality of Interactions	Δ	Δ
		Supportive Environment		

High-Impact Practices

Due to their positive associations with student learning and retention, certain undergraduate opportunities are designated "highimpact." For more details and statistical comparisons, see your *High-Impact Practices* report.

First-year

Service-Learning, Learning Community, and Research w/Faculty Senior Service-Learning, Learning Community, Research w/Faculty, Internship, Study Abroad, and Culminating Senior Experience



Participated in two or more HIPs

Participated in one HIP

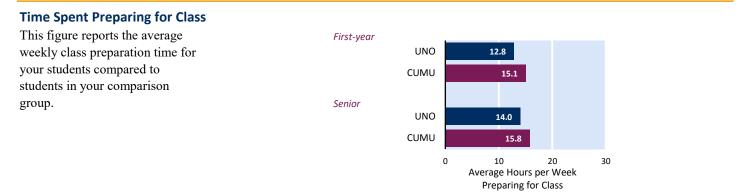


NSSE 2022 Snapshot

University of Nebraska at Omaha

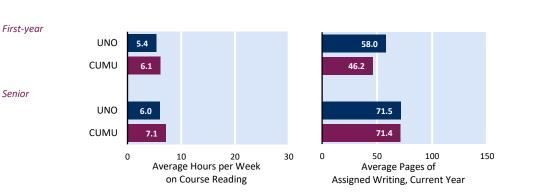
Academic Challenge: Additional Results

The Academic Challenge theme contains four Engagement Indicators as well as several important individual items. The results presented here provide an overview of these individual items. For more information about the Academic Challenge theme, see your *Engagement Indicators* report. To further explore individual item results, see your *Frequencies and Statistical Comparisons*, the *Major Field Report*, the *Online Institutional Report*, or the Report Builder.



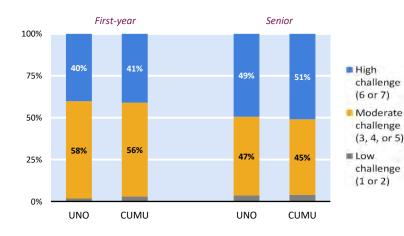
Reading and Writing

These figures summarize the number of hours your students spent reading for their courses and the average number of pages of assigned writing compared to students in your comparison group. Each is an estimate calculated from two or more separate survey questions.



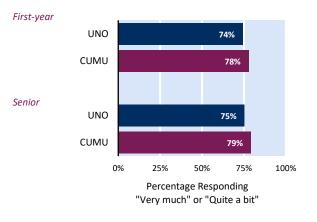
Challenging Students to Do Their Best Work

To what extent did students' courses challenge them to do their best work? Response options ranged from 1 = "Not at all" to 7 = "Very much."



Academic Emphasis

How much did students say their institution emphasizes spending significant time studying and on academic work? Response options included "Very much," "Quite a bit," "Some," and "Very little."





NSSE 2022 Snapshot

University of Nebraska at Omaha

Item Comparisons

By examining individual NSSE questions, you can better understand what contributes to your institution's performance on the Engagement Indicators. This section displays the five questions^a on which your students scored the highest and the five questions on which they scored the lowest, relative to students in your comparison group. Parenthetical notes indicate whether an item belongs to a specific Engagement Indicator or is a High-Impact Practice. While these questions represent the largest differences (in percentage points), they may not be the most important to your institutional mission or current program or policy goals, or equally available to all students. For additional results, see your *Frequencies and Statistical Comparisons* report.

First-year

Senior

Highest Performing Relative to CUMU

Highest Performing Relative to CUMU

Instructors provided feedback on a draft or work in progress^c (ET)

Asked another student to help you understand course material^b (CL)

Quality of interactions with academic advisors^d (QI)

Lowest Performing Relative to CUMU

Spent more than 10 hours per week on assigned reading^f

Spent more than 15 hours per week preparing for class

Reviewed your notes after class^b (LS)

Lowest Performing Relative to CUMU				
Combined ideas from different courses when completing assignments ^b (RI)				
Connected your learning to societal problems or issues ^b (RI)				
Instructors provided prompt and detailed feedback on tests or completed assignments $^{\rm c}$ (ET)				
Quality of interactions with faculty ^d (QI)				
Instructors provided feedback on a draft or work in progress ^c (ET)				

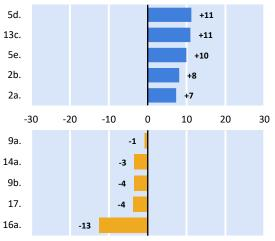
About how many courses have included a community-based project (service-learning)?^e (HIP)

Instructors provided prompt and detailed feedback on tests or completed assignments^c (ET)

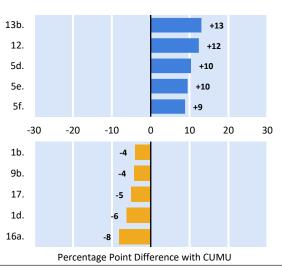
Prepared for exams by discussing or working through course material w/other students^b (CL)

Instructors explained in advance the criteria for successfully completing assignments^c

Identified key information from reading assignments^b (LS) Institution emphasis on studying and academic work^c Reviewed your notes after class^b (LS) Spent more than 10 hours per week on assigned reading^f Spent more than 15 hours per week preparing for class



Percentage Point Difference with CUMU



a. The items on this page come from the Engagement Indicators (EIs), High-Impact Practices (HIPs), Sense of Belonging (SB), the academic challenge questions on page 2, and four additional questions about effective teaching (new in 2021). Key to abbreviations for EI items: HO = Higher-Order Learning, RI = Reflective & Integrative Learning, LS = Learning Strategies, QR = Quantitative Reasoning, CL = Collaborative Learning, DD = Discussions with Diverse Others, SF = Student-Faculty Interaction, ET = Effective Teaching Practices, QI = Quality of Interactions, SE = Supportive Environment.

b. Combination of students responding "very often" or "often."

d. Rated at least 6 on a 7-point scale.

e. Percentage reporting at least "some."

f. Estimate based on the reported amount of course preparation time spent on assigned reading.

g. Estimate based on number of assigned writing tasks of various lengths.

h. Combination of students responding "strongly agree" or "agree."

c. Combination of students responding "very much" or "quite a bit."



University of Nebraska at Omaha

How Students Assess Their Experience

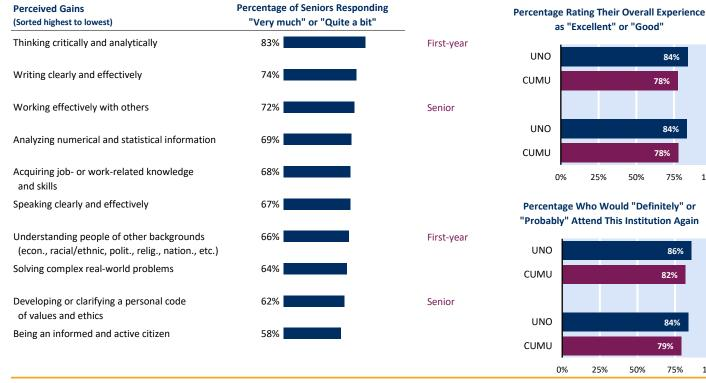
Students' perceptions of certain aspects of cognitive and affective development, as well as their overall satisfaction with the institution, provide useful evidence of their educational experiences. For more details, see your *Frequencies and Statistical Comparisons* report.

Perceived Gains Among Seniors

Students reported how much their experience at your institution contributed to their knowledge, skills, and personal development in ten areas.

Satisfaction with UNO

Students rated their overall experience at the institution, and whether or not they would choose it again.



Administration Details

	Count	Resp. rate	Female	Full-time
First-year	829	43%	64%	94%
Senior	586	41%	59%	67%

See your Administration Summary and Respondent Profile reports for

Additional Questions

Your institution administered the following additional question set(s): **Civic Engagement Career & Workforce Preparation** See your *Topical Module* report(s) for results.

What is NSSE?

more information.

NSSE annually collects information at hundreds of four-year colleges and universities about student participation in activities and programs that promote their learning and personal development. The results provide an estimate of how undergraduates spend their time and what they gain from attending their college or university. Institutions use their data to identify aspects of the undergraduate experience that can be improved through changes in policy and practice.

NSSE has been in operation since 2000 and has been used at more than 1,600 colleges and universities in the US and Canada. More than 90% of participating institutions administer the survey on a periodic basis.

Visit our website: nsse.indiana.edu Prepared 2022-07-27 100%

100%